CAMBRIDGE

The world's best-selling grammar series

Essential Grammar in Use

A self-study reference and practice book for elementary learners of English

Fourth Edition

with answers

Raymond Murphy

Essential Grammar in Use

A self-study reference and practice book for elementary learners of English

Fourth Edition

with answers

Raymond Murphy



CAMBRIDGEUNIVERSITY PRESS

University Printing House, Cambridge CB2 8BS, United Kingdom

Cambridge University Press is part of the University of Cambridge.

It furthers the University's mission by disseminating knowledge in the pursuit of education, learning and research at the highest international levels of excellence.

www.cambridge.org
Information on this title: www.cambridge.org/essentialgrammarinuse

Fourth Edition © Cambridge University Press 2015

This publication is in copyright. Subject to statutory exception and to the provisions of relevant collective licensing agreements, no reproduction of any part may take place without the written permission of Cambridge University Press.

Essential Grammar in Use first published 1990 Fourth edition 2015

Printed in Dubai by Oriental Press

A catalogue record for this publication is available from the British Library

ISBN 978-1-107-48055-1 Edition with answers

ISBN 978-1-107-48053-7 Edition with answers and Interactive eBook

ISBN 978-1-107-48056-8 Edition without answers

ISBN 978-1-107-48061-2 Edition with Supplementary Exercises

ISBN 978-1-107-48060-5 Interactive eBook

Cambridge University Press has no responsibility for the persistence or accuracy of URLs for external or third-party internet websites referred to in this publication, and does not guarantee that any content on such websites is, or will remain, accurate or appropriate. Information regarding prices, travel timetables, and other factual information given in this work is correct at the time of first printing but Cambridge University Press does not guarantee the accuracy of such information thereafter.

Contents

Acknowledgements vii
To the student viii
To the teacher x

Present

- 1 am/is/are
- 2 am/is/are (questions)
- 3 lam doing (present continuous)
- 4 are you doing? (present continuous questions)
- 5 I do/work/like etc. (present simple)
- 6 **I don't** ... (present simple negative)
- 7 **Do you ...?** (present simple questions)
- 8 I am doing (present continuous) and I do (present simple)
- 9 I have ... and I've got ...

Past

- 10 was/were
- 11 worked/got/went etc. (past simple)
- 12 I didn't ... Did you ...? (past simple negative and questions)
- 13 I was doing (past continuous)
- 14 I was doing (past continuous) and I did (past simple)

Present perfect

- 15 I have done (present perfect 1)
- 16 I've just ... I've already ... I haven't ... yet (present perfect 2)
- 17 **Have you ever ...?** (present perfect 3)
- 18 **How long have you ...?** (present perfect 4)
- 19 for since ago
- 20 I have done (present perfect) and I did (past)

Passive

- 21 is done was done (passive 1)
- 22 **is being done** has been done (passive 2)

Verb forms

- 23 **be/have/do** in present and past tenses
- 24 Regular and irregular verbs

Future

- 25 What are you doing tomorrow?
- 26 I'm going to ...
- 27 will/shall 1
- 28 will/shall 2

Modals, imperative etc.

- 29 might
- 30 can and could
- 31 must mustn't don't need to
- 32 should
- 33 I have to ...
- 34 Would you like ... ? I'd like ...
- 35 Do this! Don't do that! Let's do this!
- 36 I used to ...

There and it

- 37 there is there are
- 38 there was/were there has/have been there will be
- 39 lt ...

Auxiliary verbs

- 40 lam, I don't etc.
- 41 Have you? Are you? Don't you? etc.
- 42 too/either so am I / neither do I etc.
- 43 isn't, haven't, don't etc. (negatives)

Questions

- 44 is it ...? have you ...? do they ...? etc. (questions 1)
- 45 Who saw you? Who did you see? (questions 2)
- 46 Who is she talking to? What is it like? (questions 3)
- 47 **What ...? Which ...?** (questions 4)
- 48 How long does it take ...?
- 49 Do you know where ... ? I don't know what ... etc.

Reported speech

50 She said that ... He told me that ...

-ing and to ...

- 51 work/working go/going do/doing
- 52 to ... (I want to do) and -ing (I enjoy doing)
- 53 I want you to ... I told you to ...
- 54 I went to the shop to ...

Go, get, do, make and have

- 55 **go to ... go on ... go for ... go -ing**
- 56 **get**
- 57 do and make
- 58 have

Pronouns and possessives

- 59 1/me he/him they/them etc.
- 60 my/his/their etc.
- 61 Whose is this? It's mine/yours/hers etc.
- 62 I/me/my/mine
- 63 myself/yourself/themselves etc.
- 64 -'s (Kate's camera / my brother's car etc.)

A and the

- 65 a/an ...
- 66 train(s) bus(es) (singular and plural)
- 67 **a bottle / some water** (countable/uncountable 1)
- 68 **a cake / some cake / some cakes** (countable/uncountable 2)
- 69 a/an and the
- 70 the ...
- 71 go to work go home go to the cinema
- 72 Hike music Hhate exams
- 73 the ... (names of places)

Determiners and pronouns

- 74 this/that/these/those
- 75 one/ones
- 76 some and any
- 77 not + any no none
- 78 not + anybody/anyone/anything nobody/no-one/nothing
- 79 somebody/anything/nowhere etc.
- 80 every and all
- 81 all most some any no/none
- 82 both either neither
- 83 a lot much many
- 84 (a) little (a) few

Adjectives and adverbs

- 85 **old/nice/interesting** etc. (adjectives)
- 86 quickly/badly/suddenly etc. (adverbs)
- 87 old/older expensive / more expensive
- 88 older than ... more expensive than ...
- 89 not as ... as
- 90 the oldest the most expensive
- 91 enough
- 92 **too**

Word order

- 93 He **speaks English** very well. (word order 1)
- 94 always/usually/often etc. (word order 2)
- 95 still yet already
- 96 Give me that book! Give it to me!

Conjunctions and clauses

- 97 and but or so because
- 98 When ...
- 99 **If we go ... If you see ...** etc.
- 100 If I had ... If we went ... etc.
- 101 a person **who** ... a thing **that/which** ... (relative clauses 1)
- 102 the people **we met** the hotel **you stayed at** (relative clauses 2)

```
Prepositions
```

- 103 at 8 o'clock on Monday in April
- 104 from ... to until since for
- 105 before after during while
- 106 **in at on** (places 1)
- 107 **in at on** (places 2)
- 108 **to in at** (places 3)
- 109 **under**, **behind**, **opposite** etc.
- 110 up, over, through etc.
- 111 on at by with about
- 112 **afraid of ...**, **good at ...** etc. **of/at/for** etc. (prepositions) + **-ing**
- 113 **listen to ...**, **look at ...** etc. (verb + preposition)

Phrasal verbs

114 go in, fall off, run away etc. (phrasal verbs 1)

115 **put on** your shoes **put** your shoes **on** (phrasal verbs 2)

Appendices

Appendix 1 Active and passive 243

Appendix 2 List of irregular verbs 244

Appendix 3 Irregular verbs in groups 245

Appendix 4 Short forms (he's / l'd / don't etc.) 246

Appendix 5 Spelling 248

Appendix 6 Phrasal verbs (take off / give up etc.) 250

Appendix 7 Phrasal verbs + object (put out a fire / give up your job etc.) 251

Additional exercises 252

Study guide 271

Key to Exercises 283

Key to Additional exercises 310

Key to Study guide 313


Index 315

To the student (working without a teacher)

This is a grammar book for elementary students of English. There are 115 units in the book and each unit is about a different point of English grammar. There is a list of units at the beginning of the book (*Contents*).

Do not study all the units in order from beginning to end. It is better to choose the units that you need to do. For example, if you have a problem with the present perfect (I have been, he has done etc.), study Units 15–20.

Use the Contents or the Index (at the back of the book) to find the unit (or units) that you need.



If you are not sure which units you need to study, use the Study guide at the back of the book.



Study guide (pages 271–282)

Each unit is two pages. The information is on the left-hand page and the exercises are on the right:



Information

Exercises

Study the left-hand page (information), and then do the exercises on the right-hand page.

Use the *Key* to check your answers. The *Key* is on pages 283–309.

Study the left-hand page again if necessary.

Key to Exercises

| Section | Compare | Compar

Don't forget the seven Appendices at the back of the book (pages 243–251). These will give you information about active and passive forms, irregular verbs, short forms, spelling and phrasal verbs.



There are also Additional exercises at the back of the book (pages 252–270).
There is a list of these exercises on page 252.



To the teacher

The	e most important features of this book are:
	It is a grammar book. It does not deal with other aspects of the language.
	It is for elementary learners. It does not cover areas of grammar which are not normally taught at
	elementary level.
	It is a reference book with exercises. It is not a course book and is not organised progressively.
	It is addressed to learners and intended for self-study.

Organisation of the book

There are 115 units in the book, each one focusing on a particular area of grammar. The material is organised in grammatical categories, such as tenses, questions and articles. Units are *not* ordered according to difficulty, and should therefore be selected and used in the order appropriate for the learner(s). The book should *not* be worked through from beginning to end. The units are listed in the *Contents* and there is a comprehensive *Index* at the end of the book.

Each unit has the same format consisting of two facing pages. The grammar point is presented and explained on the left-hand page and the corresponding exercises are on the right. There are seven Appendices (pages 243–251) dealing with active and passive forms, irregular verbs, short forms (contractions), spelling and phrasal verbs. It might be useful for teachers to draw students' attention to these.

At the back of the book there is a set of Additional exercises (pages 252–270). These exercises provide 'mixed' practice bringing together grammar points from a number of different units (especially those concerning verb forms). There are 35 exercises in this section and there is a full list on page 252.

Also at the back of the book there is a Study guide to help students decide which units to study – see page 271.

Finally, there is a *Key* (pages 283–309) for students to check their answers to all the exercises in the book. An edition without the *Study guide* and *Key* is available for teachers who would prefer it for their students.

Level

The book is for elementary learners, i.e. learners with very little English, but not for complete beginners. It is intended mainly for elementary students who are beyond the early stages of a beginners' course. It could also be used by low-intermediate learners whose grammar is weaker than other aspects of their English or who have problems with particular areas of basic grammar.

The explanations are addressed to the elementary learner and are therefore as simple and as short as possible. The vocabulary used in the examples and exercises has also been restricted so that the book can be used at this level.

Using the book

The book can be used by students working alone (see *To the student*) or as supplementary course material. In either case the book can serve as an elementary grammar book.


When used as course material, the book can be used for immediate consolidation or for later revision or remedial work. It might be used by the whole class or by individual students needing extra help and practice.

In some cases it may be desirable to use the left-hand pages (presentation and explanation) in class, but it should be noted that these have been written for individual study and reference. In most cases, it would probably be better for teachers to present the grammar point in their preferred way with the exercises being done for homework. The left-hand page is then available for later reference by the student.

Some teachers may prefer to keep the book for revision and remedial work. In this case, individual students or groups of students can be directed to the appropriate units for self-study and practice.

am/is/are

A



В

positive

you

they

1	am	(l 'm)
he		(he 's)
she	is	(she 's)
it		(it 's)
we		(we're)

are

negative

	I	am not	(l 'm not)			
	he she it	is not	(he 's not (she 's not (it 's not	or	he isn't) she isn't) it isn't)	
	we you they	are not	(we're not (you're not (they're not	or	you aren't)	

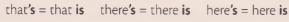
short form

(you're)

(they**'re**)

short forms

- l'm cold. Can you close the window, please?
- I'm 32 years old. My sister is 29.
- Steve is ill. He's in bed.
- My brother is scared of dogs.
- It's ten o'clock. You're late again.
- Ann and I are good friends.
- Your keys are on the table.
- I'm tired, but I'm not hungry.
- Lisa **isn't** interested in politics. She**'s** interested in art.
- James isn't a teacher. He's a student.
- Those people **aren't** English. They're Australian.
- It's sunny today, but it isn't warm.



- Thank you. That's very kind of you.
- O Look! There's Chris.
- 🔘 'Here**'s** your key.' 'Thank you.'





Exercises

Write the short form (she's / v	ve aren't etc)				
1 she is she's		5 lam not			
2 they are					
		,,,,,,,,,,,,,,,,,,,,,,,,,,,,,,,,,,,,,,,			
Write am, is or are.					
1 The weather 15 nice too	lay. 5 Look! Ther	eHelen.			
2 I not rich.	6 /Viy brother	and I good tennis players. at home. Her children at school			
		axi driver. My sister a nurse.			
		arrier rry sistermina rrarse.			
Complete the sentences.					
1 Steve is ill. He's in bed.	.1.2				
2 I'm not hungry, but					
3 Mr Thomas is a very old ma4 These chairs aren't beautiful,		mfortable			
5 The weather is nice today.					
6 'late.' 'No, I'i					
7 Catherine isn't at home.	at work.				
8 'your coat.'	Oh, thank you very n	nuch.'			
Look at Lisa's sentences in 1A	Now write sentence	es about yourself.			
		5 (favourite colour or colours?)			
2 (age?)		My			
3 (from?) I		6 (interested in ?)			
4 (job?)		1			
Write sentences for the picture	res. Use:				
angry cold hot hu	ingry scared 4	hirsty			
1 2 2	i B				
		7			
	100				
1 She's thirsty.	3 He	5			
2 They	4	6			
Write true sentences, positive	or negative. Use is/i	sn't or are/aren't.			
1 (it / hot today)	It isn't hot today	or It's hot today.			
2 (it / windy today)					
3 (my hands / cold)	My				
4 (Brazil / a very big country)					
5 (diamonds / cheap)					
6 (Toronto / in the US)					
Write true sentences, positive or negative. Use I'm / I'm not.					
7 (tired)	I'm tired. or	I'm not tired.			
8 (hungry)	1				
9 (a good swimmer)					
10 (interested in football)					